



## **FEATURES:**

- · Compatible with popular mobile devices
- Designed to mount easily to wood or plastic cabinet
- · Charge 'N Play logo is backlit with a white LED for increased visibility (Custom logos also available)
- Input Voltage +12V, Output Voltage +5 DC +/1%5



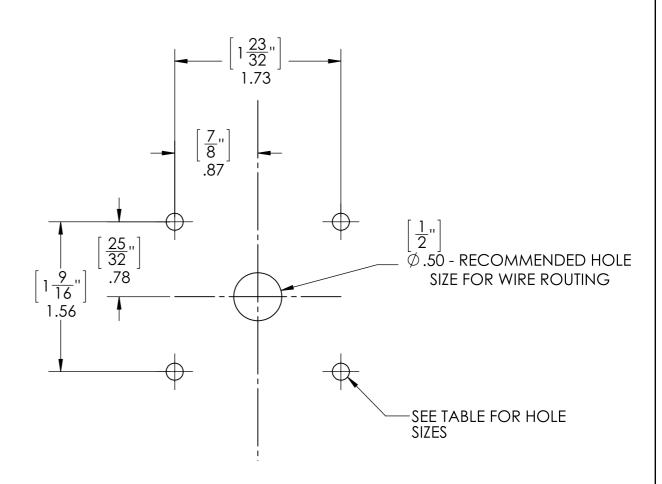


Screw Size	Recommended Hole Size
#8 Machine Screw	.177" (#16 Drill) or .187" (3/16"Drill)
#8 Sheet Metal Screw - Type B Thread	.136" (#29 Drill)
#8 Wood Screw	.093 ~ .125 (3/32" ~ 1/8" Drill)



INSTRUCTIONS FOR PART NUMBER: 96-1503-00

# **USB CHARGE 'N PLAY - MOUNTING TEMPLATE**



## INSTRUCTIONS FOR USE AS A PHYSICAL TEMPLATE:

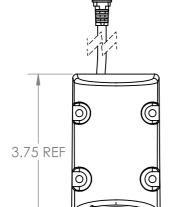
- Print this PDF on 8.5" x 11" (A4) paper.
  Page scaling should be set to "Actual Size".
  All dimensions shown are in inches. Fractional dimensions shown are approximated to the nearest 1/32"

9/30/2014



# **USB Charge 'N Play Assembly**

INSTRUCTIONS FOR PART NUMBER: 96-1503-00



## **SPECIFICATIONS**

INPUT: 12VDC

OUTPUT: 5VDC 2.1A

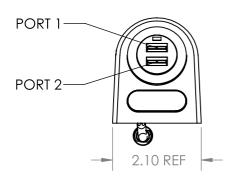
PROTECTION: SHORT CIRCUIT / OVERHEATING

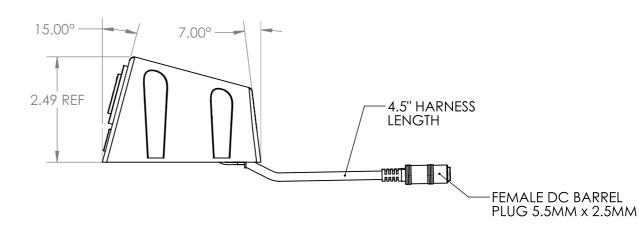
PORT 1 - OPTIMIZED FOR IPHONE & IPOD - FAST

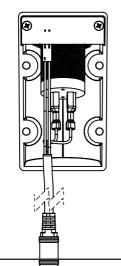
CHARGING AT FULL SPEED (1A)

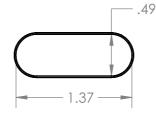
PORT 2 - OPTIMIZED FOR OTHER SMARTPHONE AND

TABLETS (FAST CHARGING UP TO 2.1A)









LOGO LENS GRAPHIC AREA

PLUG PIN-OUT +12VDC GNE